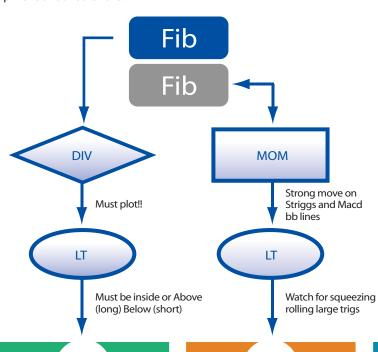
# T-3 Filos ProTrader

Nexgen Software is an innovative company leading the development and marketing of predictive technical analysis indicators. Our principle software program is the T-3 Fibs ProTrader. This software is designed for the professional trader. It automates Fibonacci price and time projection analysis in an attempt to predict high probability potential turning points into the future. We use a team of developers and programmers that have proven themselves as successful traders and software engineers in their respective fields in the development of our software.

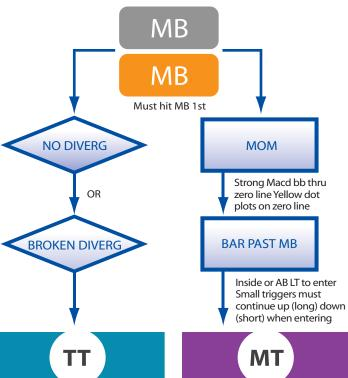
We spend the day trading and watching the markets constantly refining our own methodologies and techniques and helping our world-wide clientele achieve their goals of higher returns. Whether you scalp the market, day trade, swing trade or position trade, our predictive software packages and customer support we offer to the professional trading community is unparalleled and will help you complete your trading plan and help you to achieve consistently higher returns.



MACD BB trend must be with you MACD BB lines close or past zero

- Enter on limit order at fib or MB or LT ( use Bollinger bands on Macd bb to gage entry area.)
- Stop placed beyond entry
- OB or FIB area 1st target
- Trail stop behind small triggers after 1st target has been hit
- EXIT IMMEDIATELY IF MACD BB TREND CHANGES
- Move stop to past B or failure when they plot

CT= COUNTER TREND TRADE AT= ANTICIPATORY TRADE TT= TREND TRADE MT= MOMENTUM TRADE



Inside or AB LT's to enter correct side of zero line

- Enter on close above or below Striggers or pullback if needed.
- •Stop placed beyond high pivot on shorts and low pivot on longs
- •OB or FIB area 1st target
- Trail stop behind small triggers after 1st target has been hit

• Enter on pullback to the

Macd bb lines must remain on

proper side of zero line

- Stop placed beyond mid band to allow for volatility
- OB or FIB area 1st target

  The illustrate base in all area II.
- Trail stop behind small triggers after 1st target has been hit

Fib= Red or Blue Fibonacci Confluence area
Div= Divergence
LT= Large Trigger Lines
Striggs = small trigger lines
No Diverg= No divergence present
Broken Diverg = Divergence has broken
MOM = Momentum move

BAR PAST MB = full bar beyond mid band

# TRADE SETUP

### **Trend Trade**

### **ENTRY SETUP CHECKLIST**

- Hit mid band.
- Enter long on market order after close above small trigger.
- Enter short on market order after close below small trigger lines.
- Stop placed past entry pivot

### **EXIT CONDITIONS CHECKLIST**

- Outer band or Fibonacci area.
- When target area is reached, trail stop behind small triggers.



### TRADE SETUP

### **Counter Trend Trade**

# **ENTRY SETUP CHECKLIST**

- Must hit Fibonacci area for long or short.
- Divergence must be confirmed
- Enter long on market order after close above /below small triggers.
- Enter short on market order after close below.
- Stop placed above divergence plot.

# **EXIT CONDITIONS CHECKLIST**

- · Mid band or Fibonacci area.
- When target area is reached, trail stop behind small triggers.



# **Momentum Trade**

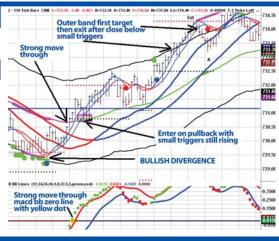
TRADE SETUP

# **ENTRY SETUP CHECKLIST**

- MACD BB Lines show strong move through zero line.
- Full bar above mid band (long) or full bar below mid band (short).
- Enter on pullback to the mid band area.
- Stop placed on opposite side of mid band.
- Trail stop to break even once profit equals risk.

# **EXIT CONDITIONS CHECKLIST**

- Outer band or Fibonacci area will be the first target.
- When target area is reached, trail stop behind small triggers.



# TRADE SETUP

# **Anticipatory Trade**

### **ENTRY SETUP CHECKLIST**

- · Enter on limit order at key area.
- Use outer Bollinger band to gauge area.
- Must have MACD BB TREND in same direction.
- Stop placed beyond entry area.

### **EXIT CONDITIONS CHECKLIST**

- Outer band or Fibonacci area
- When target area is reached, trail stop behind triggers.
   If MACD BB TREND changes exit trade immediately.
- Once B or Failure has plotted, trail stop.



\_

TRADE

TRADE

TRADE

NEXGEN SOFTWARE SERVICE

• Enter on close A/B

Striggers (long/short) or

pullback if risk too large

Stop placed A/B Div low

• MB or FIB area 1st target

• Trail stop behind small

been hit

long, A/B Div high for short

triggers after 1st target has